

Jonesboro Police Department Monthly Report

January 2017



Rick Elliott, Chief of Police

Table of Contents

PURPOSE STATEMENT
EXECUTIVE SUMMARY
CRIME ANALYSIS
TOTAL CRIME
CRIMES AGAINST PERSONS
PROPERTY CRIMES
CRIMES OF PROACTIVE POLICING
OTHER CRIMES
ARREST DEMOGRAPHICS
EMERGENCY 911
UNIFORM PATROL DIVISION
STREET CRIMES UNIT
CRIMINAL INVESTIGATIVE DIVISION
WARRANTS
DRUG TASK FORCE
TRAFFIC
ANIMAL CONTROL
FLEET MAINTENANCE
RECORDS
PROFESSIONAL STANDARDS

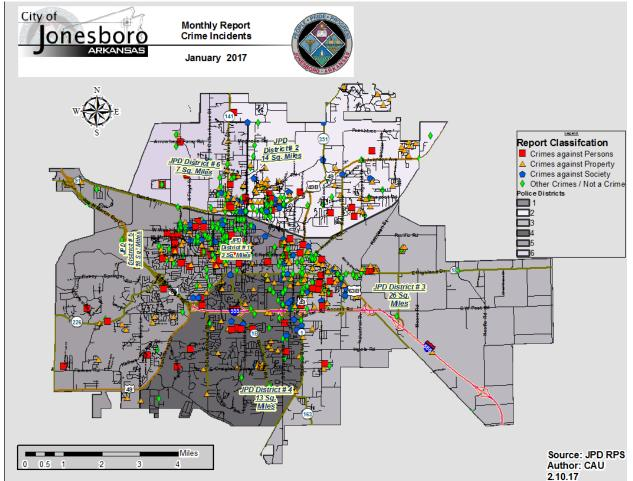
PURPOSE STATEMENT

The purpose of the Jonesboro Police Department Monthly Report is to compile data into one integrated report for review, allowing for a seamless flow of information for better decision making. After each department collates their monthly numbers and sends it to the Office of Crime Analysis, it is organized into sections of departmental data, analyzed and packaged, and finally disseminated to department heads, the Chief of Police, the City Mayor, and the City Council. Major sections include Crime Analysis, Emergency 911, Uniform Police Division, Prowl, Criminal Investigative Division, Warrants, Drug Task Force, Traffic, Animal Control, Fleet Maintenance, Records, and Professional Standards.

EXECUTIVE SUMMARY

Crime in Jonesboro has decreased overall, down 5% from this month last year. Total Crime month over month has decreased, from 1165 crimes in January 2013 to 1091 crimes in January 2017. January Crimes Against Persons have increased from last year to this year, up 14 incidents, or 74%. Property Crimes has decreased from this month from last year, down 35 incidents, or a 6% decrease. Crimes of Proactive Policing are up this month by 54 incidents or 25%. Other Crimes has shown a decrease this month of 15%; down 107 incidents.

	This Month	This Month Last Year	YTD	Last YTD	Change By Month	Change YTD
Crimes Against Persons	33	19	33	19	74%	74%
Property Crimes	538	573	538	573	-6%	-6%
Crimes of Proactive Policing	269	215	269	215	25%	25%
Other Crimes	597	704	597	704	-15%	-15%
NIBRS Reportable Offenses	1,437	1,511	1,437	1,511	-5%	-5%

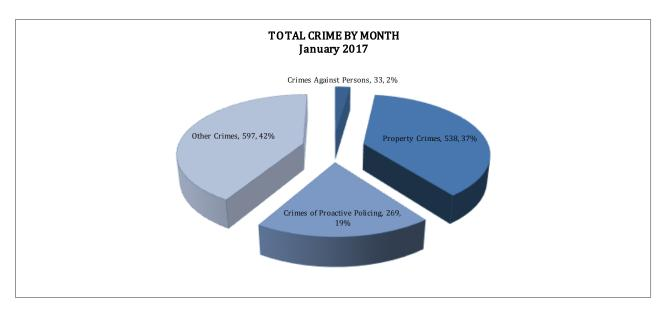


CRIME ANALYSIS

The Crime Analysis Unit consists of one Crime Analyst and one part-time Crime Analyst Assistant. The Crime Analyst position is responsible for the analysis and dissemination of crime activity data and the collection and maintenance of crime intelligence information for the City of Jonesboro. Additionally, the Crime Analyst is charged with providing the Jonesboro Police Department with current and accurate crime maps presenting crime activity data to audiences of interest and with responding to requests for crime data from civilians and departmental staff. Data exported from this division is used by field agents for more effective, efficient policing; by administration for improved staffing decisions; and by the Mayor's office for community decision making and enhanced public relations. The following section is broken down into: Total Crime, Crimes Against Persons, Property Crimes, Crimes of Proactive Policing, Other Crimes, Arrest Demographics, and Total Crime Monthly Comparison.

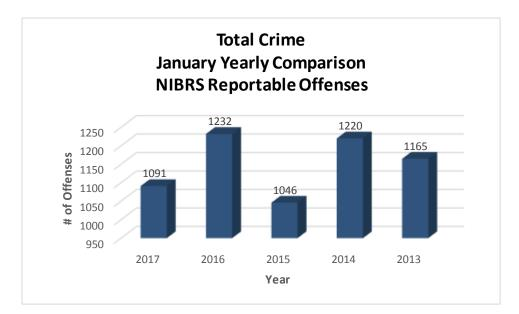
TOTAL CRIME

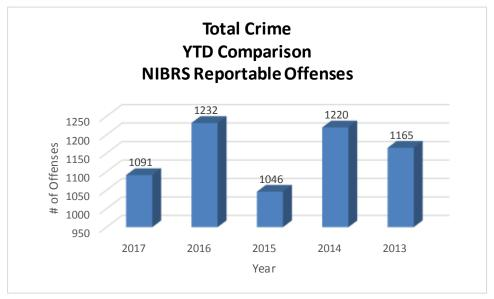
The crime activity for the month of January 2017 was at a total of 1,437 NIBRS reportable offenses, there was a 5% decrease compared to the total number of offenses reported in January of last year. With Jonesboro population estimated to be equal to 72,958, the crime rate in January of this year was at 20 crimes per 1,000 population, compared to 21 crimes per 1,000 population last year.¹ As indicated on the pie chart below, Other Crimes absorb the majority, 42%, of this month's crime activity (n = 597), Property Crimes comprise of 37% of crimes (n = 538), Crimes of Proactive Policing is comprised of 19% (n = 269) of all reported crimes, and Crimes Against Persons is comprised of 2% (n = 33) of all reported crimes this month.



¹ Note: Population numbers are based on 2014 & 2015 population estimate, where 2015 population estimate is 72,958.

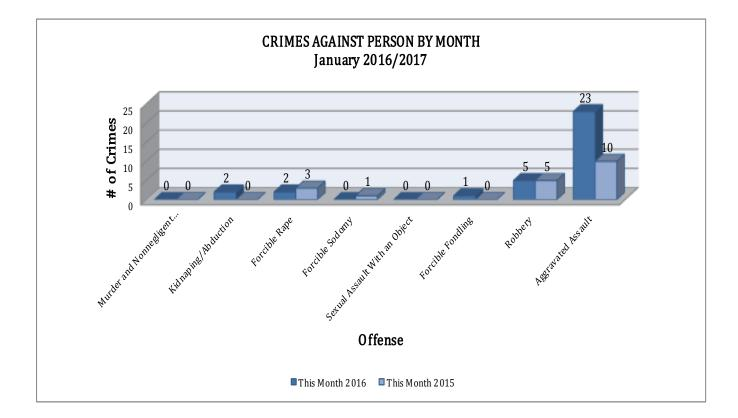
The charts below depict the frequencies of crimes in the month of January from year to year, frequencies of crime by year, and a year to date annual comparison.





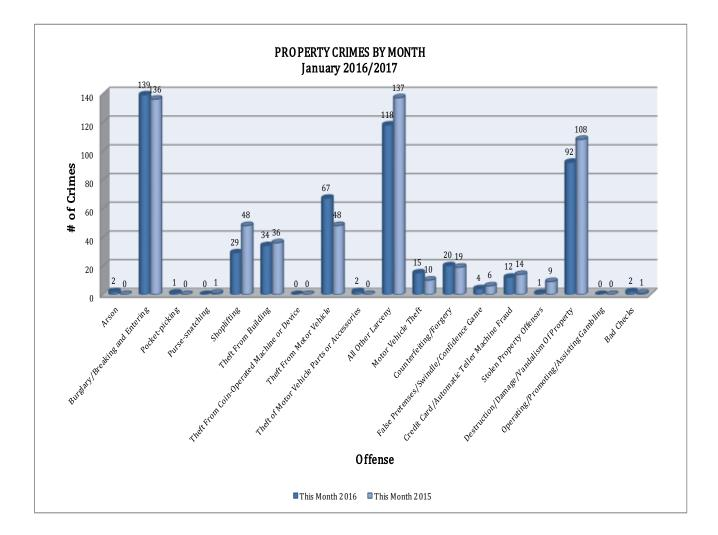
CRIMES AGAINST PERSONS

There are 8 NIBRS offenses that make up this section. A total of 25 offenses have been reported this month, down 24% compared to January of last year. As demonstrated on the column chart below, the most significant change was, Aggravated Assault which is up 130% (up 13 incident) this month. Forcible Rape is down 33 % (down 1 incident) this month.



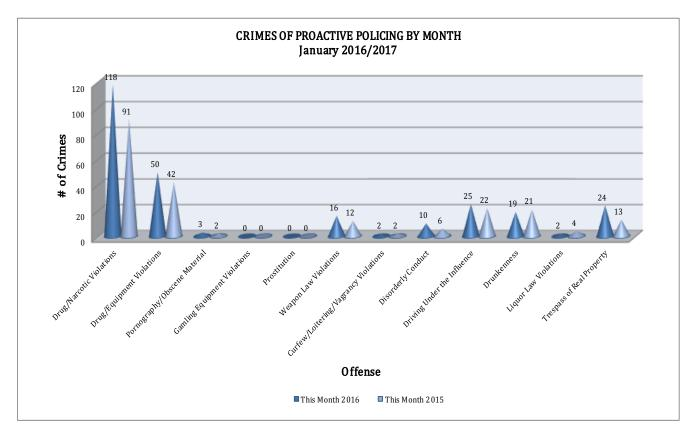
PROPERTY CRIMES

This section displays the criminal activity for property crimes. This month, there were a total of 538 Property Crimes, a 6% decrease when compared to January of last year. Motor Vehicle Theft is up 50% (a 5 incident increase), Theft From Motor Vehicle is up 40% (a 19 incident increase), while Shoplifting is down 40% (a 19 incident decrease). No other significant changes are noted for the remainder of the offenses in this category of crimes.



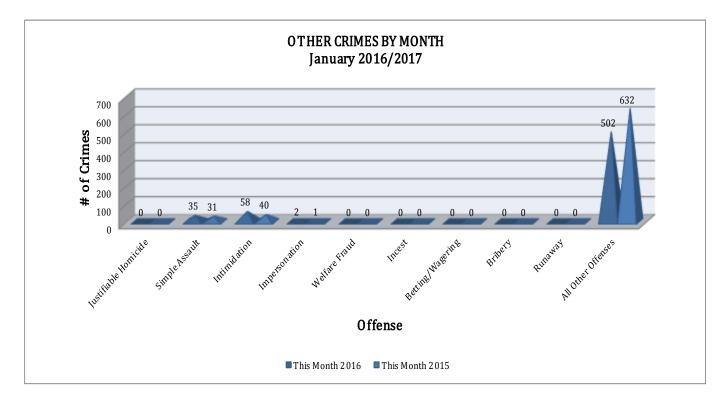
CRIMES OF PROACTIVE POLICING

Crimes of Proactive Policing are crimes that result from police officers actively policing the streets to combat certain types of street crime. As chart below indicates, twelve offenses fall under this category. A total of 269 offenses have been reported this month, up 25% compared to January of last year. Trespass of Real Property are up 85% (a 11 incident increase). Disorderly Conduct is up 67% (a 4 incident increase), and Weapon Law Violations are up 33% (a 4 incident increase). There are no other major changes noted for the offenses in this category.



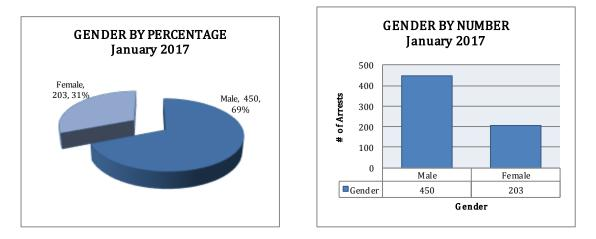
OTHER CRIMES

There are 10 offenses that fall into the Other Crimes category. This month, there have been a total of 597 Other Crimes reported, a 15% decrease compared to January last year. Intimidation has increased by 54% (a 18 incident increase). All Other Offenses have decreased by 21% (a 130 incident decrease). No other major changes are noted in this category of crimes this month.

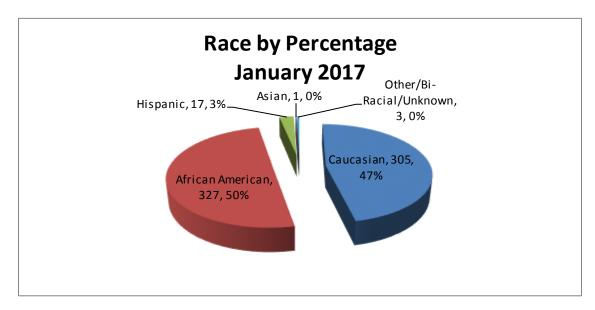


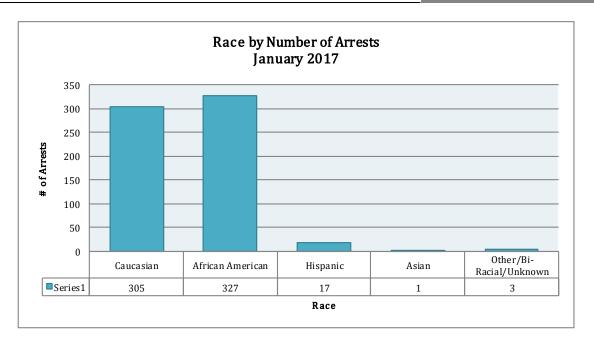
ARREST DEMOGRAPHICS

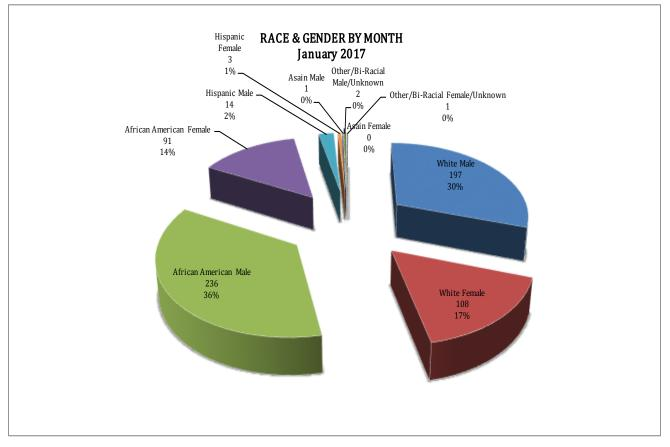
In January 2017, there were a total of 653 arrests carried out by the Jonesboro Police Department. This section breaks down this month's arrests by race and gender. The majority of arrestees, 69%, have been male (n= 450), as opposed to 31% of female arrestees (n= 203).



As for the racial/ethnic composition, the majority of arrestees have been African American (50%) and Caucasian (47%), compared to Hispanic (3%), Asian (0%), or other/unknown/bi-racial (0%). African American males make up the majority at 36% arrestees this month, followed by Caucasian males at 30% arrestees. Caucasian females make up 17%, while African American females make up 14% of all the arrestees this month. Hispanic males make up 2%, Hispanic females represent 0% of arrestees, Other/Unknown race males made up of 0% of arrestees, 1 female of Other/Unknown race were arrested this month, 1 Asian males and 0 Asian females were arrested this month.







EMERGENCY 911

Also known as Public Safety Answering Point (PSAP), the Emergency 911 Division is responsible for answering all calls from public for emergency assistance, accessing the needed information to best assist, and then assigning the most efficient and effective emergency response. In addition, this division is responsible for setting priority call dispatching to field units including Police, Fire, and EMS. Emergency 911 also maintains all records for radio logs, calls for service, and other emergency service data collections.

Calls by Type	This Month	This Month Last Year	YTD	Last YTD	Change By Month	Change YTD
Land Line	573	826	573	826	-31%	-31%
Cell Phone	4,308	5,334	4,308	5,334	-19%	-19%
Admin Lines	15,108	14,386	15,108	14,386	5%	5%
TOTALS	19,989	20,546	19,989	20,546	-3%	-3%
Calls by Agency	This Month	This Month Last Year	YTD	Last YTD	Change By Month	Change YTD
Jonesboro PD Calls	7,301	6,772	7,301	6,772	8%	8%
Craighead Cty Sheriff	1,033	981	1,033	981	5%	5%
Jonesboro Fire Dpt - dispatch	267	233	267	233	15%	15%
Jonesboro Fire Dpt - Med Asst	180	166	180	166	8%	8%
Craighead Cty - Fire	56	60	56	60	-7%	-7%
Craighead Cty - 1st Responder	108	114	108	114	-5%	-5%
Emerson Ambulance	389	314	389	314	24%	24%
Medic One	451	354	451	354	27%	27%
Air Evac	0	0	0	0	0%	0%
Coroner	3	3	3	3	0%	0%
ARK State Police	15	3	15	3	400%	400%
Jonesboro Animal Control	1	3	1	3	-67%	-67%
Wreckers Called	270	196	270	196	38%	38%
TOTALC	10.074	0.400	40.074	0.400	400/	4.00/
TOTALS	10,074	9,199	10,074	9,199	10%	10%
Calls by Municipality	This Month	This Month Last Year	VTD	Last YTD	Change By Month	Change YTD
Bay PD	34	96	34	96	-65%	-65%
Bono PD	287	175	287	175	64%	64%
Brookland PD	268	294	268	294	-9%	-9%
Caraway PD	66	44	66	44	50%	50%
Cash PD	219	138	219	138	59%	59%
Egypt PD	4	15	4	15	-73%	-73%
Lake City PD	148	93	148	93	59%	59%
Monette PD	141	99	141	99	42%	42%
TOTALS	1,167	954	1,167	954	22%	22%

UNIFORM PATROL DIVISION

The UPD is responsible for responding to calls into the Emergency – 911 Division by civilians and are normally the first responders. Jonesboro is divided into 6 patrol districts. Officers from UPD are assigned to a district and work the same district every shift. In addition, when a Traffic Officer is not available, a UPD Officer will respond to traffic accidents and assist in directing traffic when necessary.

Incidents	This Month	This Month Last Year	YTD	Last YTD	Change By Month	Change YTD
Calls for Service/Complaints	3,231	3,650	3,231	3,650	-11%	-11%
Assists	1,775	1,314	1,775	1,314	35%	35%
Incident Reports	875	910	875	910	-4%	-4%
Street Accidents	114	87	114	87	31%	31%
MVA Citations	43		43			
Private Property Accidents	30	32	30	32	-6%	-6%
Traffic Stops	2,552	2,037	2,552	2,037	25%	25%
Traffic Citations	747	610	747	610	22%	22%
Written Warnings	453	856	453	856	-47%	-47%
DWI	23	21	23	21	10%	10%
Mis. Arrests	405	471	405	471	-14%	-14%
Felony Arrests	149	122	149	122	22%	22%
Warrants Served	796	722	796	722	10%	10%
Alarms	378	399	378	399	-5%	-5%
TOTALS	11,571	11,231	11,571	11,231	3%	3%
Hours Worked	8,598	7,989	8,598	7,989	8%	8%

STREET CRIMES UNIT

The Street Crimes Unit is a uniformed street crimes unit specializing in criminal patrol, narcotics enforcement, gang investigation, and prostitution activity. The unit conducts directed patrols, investigates citizen complaints of street-level criminal activity, and directly assists the 2nd Judicial Drug Task Force. PROWL also assists any division within the Jonesboro Police Department at any time when needed.

Incidents	This Month	YTD
Traffic Citations	31	31
DWI	0	0
Mis. Arrests	44	44
Felony Arrests	44	44
Warrant Arrests	294	294
S/I Contacts	103	103
Written Warnings	5	5
TOTALS	521	521
Value of Drugs Seized	\$ 7,473.00	\$7,473.00
Value of Assets Seized	\$ 1,600.00	\$1,600.00
Patrol Miles	4,100	4,100

CRIMINAL INVESTIGATIVE DIVISION

The primary responsibility of CID is to conduct investigations into criminal acts reported to the Jonesboro Police Department. Investigations may encompass initial response, locating and interviewing victims and witnesses, crime scene investigation and reconstruction and evidence gathering, video and computer related evidence retrieval, general and crime specific intelligence gathering, as well as development of suspects and other activities related to the suspect arrest. The unit has members who, in addition to their daily responsibilities, also serve with a variety of state, regional and federal task forces involving financial crimes, crimes against children, internet crimes and others. The primary goal of CID is to collect, preserve and present evidence that conclusively leads to a successful arrest and prosecution. Additionally, the unit works with other department units and city entities toward the prevention of crime and other activities related to maintaining quality of life for the city residents and visitors.

INVESTIGATIONS	This Month	This Month Last Year	YTD	Last YTD	Change By Month	Change YTD
Criminal Investigations Assigned	154	140	154	140	10%	10.00%
Criminal Investigations Closed	92	85	92	85	8%	8.24%
Cleared by Arrests	55	44	55	44	25%	25.00%
Unfounded	10	16	10	16	-38%	-37.50%
Execeptionally Cleared	23	19	23	19	21%	21.05%
Filed With Prosecutors Office	4	2	4	2	100%	100.00%
Miscellaneous Investigations Assigned	12	8	12	8	50%	50.00%
Miscellaneous Investigations Cleared	9	4	9	4	125%	125.00%
Crimes Against Persons	This Month	This Month Last Year	YTD	Last YTD	Change By Month	Change YTD
Criminal Investigations Assigned	38	30	38	30	27%	26.67%
Criminal Investigations Closed	32	32	32	32	0%	0.00%
Property Crimes	This Month	This Month Last Year	YTD	Last YTD	Change By Month	Change YTD
Criminal Investigations Assigned	113	94	113	94	20%	20.21%
Criminal Investigations Closed	57	41	57	41	39%	39.02%
Crimes Against Children	This Month	This Month Last Year	YTD	Last YTD	Change By Month	Change YTD
Criminal Investigations Assigned	3	8	3	8	•••	-
Criminal Investigations Closed	3	8	3	8		
eminia nivestigatoris crosed	5	0		0	03/0	02.3070
ICAC ACTIVITY	This Month	This Month Last Year	YTD	Last YTD	Change By Month	Change YTD
Forensic Exams	17	16	17	16	6%	6.25%
Computers/Other Devices	5	2	5	2	150%	150.00%
Phones	12	14	12	14	-14%	-14.29%
Cyber Tips Received	0	0	0	0	0%	0.00%
CSI ACTIVITY	This Month	This Month Last Year	YTD	Last YTD	Change By Month	Change YTD
Scenes Processed	8	24	8	24	-67%	-66.67%
Lab Processing	58	89	58	89	-35%	-34.83%
Other Evidence Recovery Assistance	0	0	0	0	0%	0.00%
	This Month	This Mouth Last Verse	VTD	Loct VTD	Change Dy Merth	Change VTD
FINGERPRINTS		This Month Last Year	YTD 112		Change By Month	Change YTD
Rolled for the Public	112	220	112	220	-49%	-49.09%

WARRANTS

The Warrants Division is responsible for serving warrants, criminal summons, and subpoenas that are issued by the District Court. On city court days, the Warrants Division provides a bailiff for court and a transport officer. In addition, this Division is responsible for transporting wanted persons arrested in other jurisdictions back to Jonesboro. The STEP program operates within this division and is a grant-funded operation in which officers can get paid overtime to enforce the safety belt law.

ARRESTS	This Month	This Month Last Year	YTD	Last YTD	Change By Month	Change YTD
Misd. Arrests	3	0	3	0	300%	300%
Felony Arrests	0	1	0	1	-100%	-100%
Total Arrests	3	1	3	1	200%	200%
WARRANTS SERVED	This Month	This Month Last Year	YTD	Last YTD	Change By Month	Change YTD
Subpoenas	346	446	346	446	-22%	-22%
Commitments	1	1	1	1	0%	0%
Warrants Served	703	1111	703	1111	-37%	-37%
Quashed Warrants	422		422			
Traffic Citations	0	0	0	0	0%	0%
Complaints / Calls	7	7	7	7	0%	0%
Assists	0	1	0	1	-100%	-100%
Alarms	0	0	0	0	0%	0%
HOURS BY ACTIVITY	This Month	This Month Last Year	YTD	Last YTD	Change By Month	Change YTD
SI Criminal Hrs	168	185	168	185	-9%	-9%
Court Hrs	119	88	119	88	35%	35%
Pris. Transport Hrs	26	32	26	32	-19%	-19%
HOURS WORKED	This Month	This Month Last Year	YTD	Last YTD	Change By Month	Change YTD
Reg. Hours worked	649.5	604	649.5	604	8%	8%
Overtime Hours	11.5	2	11.5	2	475%	475%
Total Hours Worked	661	606	661	606	9%	9%
MILEAGE	This Month	This Month Last Year	YTD	Last YTD	Change By Month	Change YTD
Total Miles Driven	2450	2942	2450	2942	-17%	-17%
STEP	This Month	This Month Last Year	YTD	Last YTD	Change By Month	Change YTD
DWI Arrest	0	0	0	0	0%	0%
DUI Arrest	0	0	0	0	0%	0%
Traffic Citations	5	0	5	0	500%	500%
Felony Arrests	0	0	0	0	0%	0%
Drug Arrests	0	0	0	0	0%	0%
STEP Totals	5	0	5	0	500%	500%
STEP Hours Worked	19.5	17	19.5	17	15%	15%
STEP Miles Driven	53	28	53	28	89%	89%

DRUG TASK FORCE

The DTF is responsible for investigating major drug traffickers in the area, including all types of illegal drugs. The DTF works closely with local, state, and federal agencies to eradicate drugs from the community.

	I					
INVESTIGATIONS		This Month Last Year		Last YTD	Change By Month	
Opened	61	35	61	35	74%	74%
Closed	52	36		36	44%	44%
TOTAL	113	71	113	71	59%	59%
	This Manuth		VTD		Charles D. Marth	Charles WTD
With Nexus to Jonesboro	59	This Month Last Year 39	YTD 59	Last YTD 39	Change By Month 51%	Change YTD 51%
Opened Closed	0	0				0%
TOTAL	59	39	59		51%	51%
IUIAL	39				5176	51/6
Outside Jonesboro (No Known Nexus)	This Month	This Month Last Year	YTD	Last YTD	Change By Month	Change YTD
Opened	2	1	2		100%	100%
Closed	0	0				0%
TOTAL	2	1	2	1	100%	100%
ASSISTANCE RENDERED	This Month	This Month Last Year	YTD	Last YTD	Change By Month	Change YTD
Assist to Outside Agencies	3	0	3	0	300%	300%
Assist to Jonesboro UPD/CID	10	9	10	9	11%	11%
ARRESTS	This Month	This Month Last Year	YTD	Last YTD	Change By Month	Change YTD
Miscellaneous	24	26	24	26	-8%	-8%
Felony	96	52	96		85%	85%
Marijuanna	8	6			33%	33%
Cocaine	2	0			200%	200%
Crack Cocaine	1	0		0	100%	100%
Methamphetamine/ICE	44	29	44	29	52%	52%
LSD	0	0			0%	0%
Extasy (MDMA or Other Designer Drug)	0	0	-	-		0%
Perscription	10	4	10		150%	150%
Opiates (Heroine,Opium)	0	0	-		0%	0%
Labs	0	0	-	-	0%	0%
All Other Drug Offenses	22	20	22	20	10%	10%
	771. ' - M 1		VTD		0%	Charles WTD
ASSET FORFEITURE	This Month	This Month Last Year	YTD	Last YTD	Change By Month	Change YTD
Vehicles Seized(No.)	0	1	0		-100%	-100%
Value of Assets Seized(Includes Value of vehicles)	0	3700		\$3,700.00	-100%	-100%
Asset Value Awarded to Jonesboro PD (State)	0	0	,	\$ - \$ -	0%	0%
Asset Value Awarded to Jonesboro PD (Federal)	0	0		\$ - \$ -	0%	0% 0%
Asset Value Awarded to Jonesboro PD (Total)	0	0	- ڊ ڊ	Ş -	0/8	078
ARRESTS DEMOGRAPHY	This Month	This Month Last Year	YTD	Last YTD	Change By Month	Change YTD
White	41	30	41	30	37%	37%
African American	27	11	27	11	145%	145%
Latino	0	0	0	0		0%
Asain	0	0	0	0	0%	0%
Other/Bi-Racial	0	0	0	0	0%	0%
Male	45	24	45	24	88%	88%
Female	23	17	23	17	35%	35%
White Male	19	17	19	17	12%	12%
White Female	21	12	21	12	75%	75%
African American Male	21	9	21	9	133%	133%
African American Female	6	2	6	2	200%	200%
Latino Male	0	0	0	0	0%	0%
				0	0%	0%
Latino Female	0	0	0	0	0/8	
	0	0				
Latino Female			0	0	0%	0%
Latino Female Asain Male	0	0	0	0	0% 0%	0%

TRAFFIC

The Traffic Enforcement Unit responds to traffic accidents and provides increased enforcement in particularly challenging areas. This unit also provides extra coverage for specific congestion problems and special events in the community. Last, they work details targeting specific issues, such as DWI enforcement and traffic safety checkpoints.

Incidents	This Month	This Month Last Year	YTD	Last YTD	Change By Month	Change YTD
Street Accidents	158	106	158	106	49%	49%
Private Property Accidents	33	35	33	35	-6%	-6%
Traffic Citations	213	72	213	72	196%	196%
DWI	0	0	0	0	0%	0%
Mis. Arrests	4	0	4	0	400%	400%
Felony Arrests	0	0	0	0	0%	0%
Drug Arrests	0	0	0	0	0%	0%
Public Intoxication Arrests	0	0	0	0	0%	0%
Calls For Service	134	168	134	168	-20%	-20%
Alarms	0	0	0	0	0%	0%
Parking Citations	0	0	0	0	0%	0%
Written Warnings	53	59	53	59	-10%	-10%
Value of Assets Seized	0	0	0	0	0%	0%
Patrol Miles	3408	3942	3408	3942	-14%	-14%
Hours Worked	883	735	883	735	20%	20%

ANIMAL CONTROL

The Animal Control Division is responsible for educating the public on safe and humane issues regarding animal treatment, enforcing all animal laws and ordinances, assisting the public in resolving animal issues, and protecting the safety and welfare of the citizens and animals in this community.

Incidents	This Month	This Month Last Year	YTD	Last YTD	Change By Month	Change YTD
Barking Complaints	6	9	6	9	-33%	-33%
Bite Reports	2	3	2	3	-33%	-33%
Door Hangers	37	54	37	54	-31%	-31%
Welfare Checks	33	50	33	50	-34%	-34%
Advised of Rights	49	964	49	964	-95%	-95%
Incident Reports	3	2	3	2	50%	50%
Gone on Arrival	38	66	38	66	-42%	-42%
Complaints	223	578	223	578	-61%	-61%
Desk Complaints	1201	1414	1201	1414	-15%	-15%
Captured Dogs	93	101	93	101	-8%	-8%
Captured Cats	10	8	10	8	25%	25%
Captured Wildlife	19	7	19	7	171%	171%
Chemical Captures	0	2	0	2	-100%	-100%
Traps	18	18	18	18	0%	0%
Deceased Animals	58	73	58	73	-21%	-21%
Assist J.P.D.	8	2	8	2	300%	300%
Assist C.S.O.	0	2	0	2	-100%	-100%
Public Relations	273	304	273	304	-10%	-10%
CITATIONS ISSUED	31	49	31	49	-37%	-37%
WARNINGS ISSUED	65	78	65	78	-17%	-17%
Physical Arrests	6	1	6	1	500%	500%
City Warrants Served	65	1	65	1	6400%	6400%
County Warrants Served	0	0	0	0	0%	0%
Euthanized	39	42	39	42	-7%	-7%
Deceased Animals Landfill lbs.	2280	1440	2280	1440	58%	58%
Wildlife Euthanized	19	7	19	7	171%	171%
Sent to Rescue Centers	2	3	2	3	-33%	-33%
Adoptions	35	33	35	33	6%	6%
Miles Driven	9353	8802	9353	8802	6%	6%

FLEET MAINTENANCE

The Fleet Maintenance is responsible for all of the police vehicle maintenance upkeep, cleanliness, and purchasing. In addition, this Division handles most of the purchasing of equipment, supplies, and uniforms for all of the Police Department.

Repair Costs by Model Year	This Month		This Month	YTD	Last YTD	Change By Month	Change YTD
95-99	\$	-	\$-	\$.	\$ -	0%	0%
2000	\$	-	\$ -	\$.		0%	0%
2001	\$	-	\$ -	\$.	\$ -	0%	0%
2002	\$	-	\$-	\$.	\$ -	0%	0%
2003	\$	-	\$-	\$.	\$ -	0%	0%
2004	\$	-	\$ -	\$.	\$ -	0%	0%
2005	\$	-	\$ -	\$	\$ -	0%	0%
2006	\$ 553	3.61	\$ 2,812.64	\$ 553	61 \$2,812.64	-80%	-80%
2007	\$ 2,662	2.97	\$ 744.14	\$ 2,662			258%
2008	\$ 125	5.59	\$ 963.71	\$ 125		-87%	-87%
2009	\$ 949	9.27	\$ 898.27	\$ 949	-	6%	6%
2010	\$	-	\$ 11.61	\$	\$ 11.61	-	-100%
2011		9.81	\$ 524.49	\$ 599		-	14%
2012	\$	-	\$ -	\$	\$ -	0%	0%
2013		5.56	\$ 2,174.70	\$ 15			-99%
2014		3.29	\$ 1,128.23	\$ 263			-77%
2015		3.35	\$ 25.00	\$ 108			333%
2016	\$	-	\$ -	\$.	\$ -	0%	0%
2017	\$	-	\$ -	\$		0%	0%
	•		Ŷ	Υ 	Ŷ	0,0	0,0
TOTALS	\$ 5,278	3.45	\$ 9,282.79	\$ 5,278	45 \$9,282.79	-43%	-43%
	¢ 0,110		<i>\(\)</i>	φ 0, <u></u> 2,0		1070	1070
Routine Preventative Maintenance by Model Year	This Month		This Month	YTD	Last YTD	Change By Month	Change YTD
95-99	\$	-	\$-	\$	\$ -	0%	0%
2000	\$	-	\$-	\$.	\$ -	0%	0%
2001	\$	-	\$-	\$.	\$ -	0%	0%
2002	\$	-	\$-	\$	\$-	0%	0%
2003	\$	-	\$-	\$.	\$ -	0%	0%
2004	\$ 53	3.98	\$-	\$ 53	98 \$ -	5398%	5398%
2005	\$ 49	9.99	\$ 36.50	\$ 49	99 \$ 36.50	37%	37%
2006	\$ 222	2.34	\$ 224.50	\$ 222	34 \$ 224.50	-1%	-1%
2007	\$ 995	5.40	\$ 273.00	\$ 995	40 \$ 273.00	265%	265%
2008	\$ 182	2.77	\$ 64.50	\$ 182	77 \$ 64.50	183%	183%
2009	\$ 99	9.99	\$ 308.00	\$ 99	99 \$ 308.00	-68%	-68%
2010	\$ 30	0.00	\$-	\$ 30	00 \$ -	3000%	3000%
2011	\$ 409	9.96	\$ 1,869.52	\$ 409	96 \$1,869.52	-78%	-78%
2012	\$	-	\$-	\$.	\$ -	0%	0%
2013	\$ 198	3.00	\$-	\$ 198		19800%	19800%
2014	\$ 768	3.49	\$ 2,191.38	\$ 768	49 \$2,191.38	-65%	-65%
2015	\$ 840	0.10	\$ 1,216.22	\$ 840			-31%
2016	\$ 174	4.00	\$ 20.00	\$ 174	00 \$ 20.00	770%	770%
2017		-	\$-	\$.	\$-	0%	0%
2017		-	\$ -	\$	\$ -	0%	0%

RECORDS

The Records Division is responsible for providing administrative and clerical support to the department. Major responsibilities include entering the accident and incident reports and tickets into the records database management system, assisting the general public for report requests, performing criminal backgrounds, serving as a switchboard at times, performing validations, and setting up and managing the payment plans out of court.

RECORDS	This Month	This Month Last Year	YTD	Last YTD	Change By Month	Change YTD
Incident/Arrest Reports Processed	1214	1186	1214	1186	2%	2%
Accident Reports Processed	194	248	194	248	-22%	-22%
Citations Processed	3118	2922	3118	2922	7%	7%
Warnings Processed	835	1047	835	1047	-20%	-20%
Backgrounds	12	10	12	10	20%	20%
Photos	5	0	5	0	500%	500%
Accident Requests	78	86	78	86	-9%	-9%
Accident Requests Online	156	196	156	196	-20%	-20%

PROFESSIONAL STANDARDS

The Office of Professional Standards, a unit within Administration, is charged with the compilation and updating of an extensive set of policies and procedures and providing a general operations guideline and code of conduct for officers to follow. In the event that a member of the public does experience a negative interaction with an officer, mechanisms are in place for them to lodge a complaint. All complaints are reviewed and investigations completed in a timely manner.

Professional Standards	This Month	This Month Last Year	YTD	Last YTD	Change By Month	Change YTD
Opened (TOTAL)	3	3	3	3	0%	0%
Closed	3	3	3	3	0%	0%
Inquiries	3	2	3	2	50%	50%
Formal Investigations	0	1	0	1	-100%	-100%
Sustained	1	0	1	0	100%	100%
Not-Sustained	1	1	1	1	0%	0%
Exhonerated	0	0	0	0	0%	0%
Unfounded	1	1	1	1	0%	0%

February 10, 2017

END OF REPORT



Contact Information

Katharine Haydar, Crime Analyst | Office of Crime Analysis and Criminal Intelligence

Jonesboro Police Department | 1001 S. Caraway | Jonesboro, AR

khaydar@jonesboro.org | (870) 336-7196 | www.jonesboropolice.com